

۲

SUPER GRANDIA

Experience a Higher Level of Luxury

HIACE RESHAPING POSSIBILITIES

Super Grandia HiAce Brochure 2019.indd

HIACE

DESIGN

Sleek, refined lines and a polished exterior cut a formidable figure on the road.



"17" Alloy Wheels "LED Headlamps & Clearance Lamps "LED Fog Lamps "LED Tail Lights

۲

۲

 \bigcirc



PERFORMANCE

Travel in elegance with a subtle, powerful engine that takes you to your destination with ease.



6 speed AT 2.8L 1GD-FTV Diesel Engine
 Coil Spring Rear Suspension | Rear Ventilated Disc Brakes
 Variable Power Steering

۲



COMFORT

Stretch out in reshaped, expansive interiors with luxe finishes and top-of-the line touches.




Power Captain Seats with Ottoman* ^a Butterfly Headrests* ^a Rear Sunshade*
Dual-zone Automatic Airconditioning System ^a Rear Individual AC vents ^a Rear Personal Lamp

 \bigcirc

* For Super Grandia Elite only

۲





C O N V E N I E N C E

Thoughtfully placed, intuitive features make for a seamless, connected journey.





Smart Entry System Push Start Auto Easy Closer Doors
 Dual Sliding Door with Power Function* 6.8" Touchscreen Audio
 Individual Charging Ports Rear Center Tray

* For Super Grandia Elite only

۲

۲

 \bigcirc



Uncompromising comfort, well-thought-out design, and comprehensive convenience find harmony in the Hiace Super Grandia.

۲

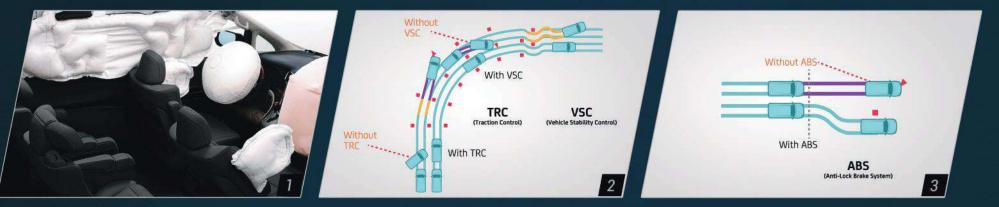
۲


15

 $(\blacklozenge$

SAFETY

We set the standard for safety technology with features to keep everyone secure.





9 SRS Airbags
 Vehicle Stability Control
 Anti-Lock Braking System
 Rearview Mirror with Integrated Back Monitor Display
 Clearance and Back Sonar

۲

۲

TOYOTA SAFETY SENSE

We've pioneered driver awareness and decision-making innovations to keep drivers and passengers free from harm.





Adaptive Cruise Control* Pre-Collision System* Lane Departure Alert* Auto High Beam*

۲



*For Super Grandia Elite only

		Super Grandia Elite	Super Grandia (Leather)	Super Grandia (Fabric)
SPECIFICATIONS			2.8 Diesel A/T	
ENGINE SPECIFICATIONS	I			
Engine		1G	iD-FTV (4 Cylinder In-line Type DOHC, 16-Valve)	
Displacement	сс		2,755	
Maximum Output	Ps / Rpm		176 / 3,400	
Maximum Torque	Nm / Rpm		450 / 1,600 ~ 2,400	
Fuel System		Common-rail Type		
Emission Standard		Euro 4		
DIMENSIONS AND WEIGHT				
Overall Length x Width x Heigh	ht mm.		5,300 x 1,970 x 1,990	
Wheelbase	mm.		3,210	
Ground Clearance	mm.		175	
Minimum Turning Radius	m m		5.5	
Fuel Tank Capacity			70	
Seating Capacity	Pax		10	
TRANSMISSION & CHASSIS				
Transmission			6-speed Automatic	
Suspension	Front / Rear		McPherson Strut / 4-Link Coil Spring	
Brakes	Front / Rear		Ventilated Discs	
Steering System			Variable Power Steering	
Tires / Wheels		235 / 60R17LT Alloy		
EXTERIOR				
Bumper	Front / Rear		Body Color	
Front Grille			Chrome with Hood Moulding	
Front Headlamp		Bi-beam LEE	with Integrated Turn Lamp and Automatic Leveling D	evice
Front Clearance Lamp		LED		
Front Foglamps		LED		
Headlamp Cleaner		With		
Wiper	Front / Rear	Rain-Sensing / Intermittent with Mist		
Rear Window Defogger		With Timer		
Rear Roof Spoiler		With		
FUNCTION				
Power	Window	With (Driver/Front Passenger Auto Up-Down)		
	Door Lock	With Speed-sensing		
	Outside Rearview Mirror			
	Sliding Door	With (Dual)		
Smart Entry			With	
Starting System			Push Start	
Steering Wheel Switch		Audio, Telephone, Cruise Control, PCS, LDA, MID	Audio, Telephone, Cru	uise Control, MID
Cruise Control		With (ACC)	With	
Auto Easy Closer	Sliding Door		With (Dual)	
	Back Door			
	Dack DOUL		VVILII	

۲



Black



Gray Metallic



Luxury Pearl Toning



White Pearl

۲

۲

		Super Grandia Elite	Super Grandia (Leather)	Super Grandia (Fabric)	
INTERIOR					
Instrument Panel	Speedometer		Optitron		
	Tachometer	With			
	Multi-Information Display	With (4.2in TFT)			
	Clock	With (Meter Integrated and Rear Climate Control Panel)			
Accessory Connector	Front		12V (2 pcs.)		
USB	Front / Rear		With (1 pc.) / With (Charger Only: 6 pcs.)		
Steering Wheel		Leather and Wood with Chrome Logo	Leather with Chrome Logo	Urethane with Chrome Logo	
Steering Column			Manual Tilt and Telescopic Adjustable		
Shift Lever Knob		Leather Da	ish-Mounted	Urethane Dash-Mounted	
Personal Lamp	Front / Rear		With (Driver and Passenger) / With (4pcs.)		
Room Lamp			With (3 pcs.)		
Interior Illumination		With (Adjustable Color and Brightness)	With (Adjustabl	le Brightness)	
Sunshade		With (Side and Quarter)			
Rear View Mirror			Electrochromic with Back Monitor		
Seat	Driver	6-way Power Adjust	Slide, Recline, an	id Vertical Adjust	
	Front Passenger		Slide and Recline Adjust		
	Rr. No. 1	4-way Power Adjust Captain Seats w/ Ottoman			
	Rr. No. 2	Captain Seats			
	Rr. No. 3	2 + 2 Bench Type 50:50 Space Up			
	Material	Quilted Leather (Rr. No. 1 and 2)	Leather	Fabric	
Door Trim	Front / Rear	Leather and Wood with Plating	Leather and I	Piano Black	
Cup / Bottle Holder	Front / Rear	With (21 pcs.)	With (19	9 pcs.)	
Audio System		Display Audio with CD/DVD/MP3/FL/	AC with AUX, USB, Bluetooth, T-Link (for Apple & Android)	and K2 Technology and 6 Speakers	
Airconditioner		Automatic Climate Control			
Nano-E		With	-		
SAFETY					
Toyota Safety Sense (TSS)	Pre-Collision System (PCS)	With	-		
	Lane Departure Alert (LDA)	With			
	Adaptive Cruise Control (ACC)	With			
	Automatic High Beam (AHB)	With			
ABS (Anti-Lock Brake System)			With		
Vehicle Stability Control			With Brake Assist		
Hill Start Assist			With		
SRS Airbag		Drive	r, Front Passenger, Driver Knee, Front Side, and Curtain S	Shield	
Seat Belt	Front / Rear		3 pt. ELR (2 pcs.) / 3pt. (8 pcs.)		
Child Restraint System		With (ISOFIX + Tether Anchor)			
Toyota Vehicle Security System (TVSS)		Self Power Siren with Immobilizer			
Back Monitor		With (Inside Rearview Mirror Integrated)			
Clearance and Back Sonar		With (Front: 2, Rear: 4)			

۲

۲

Interior Swatches






(Beige interior is available for special order)

Super Grandia HiAce Brochure 2019.indd 15

۲





Redefining what it means to travel in comfort and style.

HIACE



(3)

HIACE

GL Grandia Tourer

GL Grandia



GL GRANDIA TOURER

Silver Mica Metallic





able for special order



Luxury Pearl Toning



Silver Mica Metallic

Analog

W/ith

With (Meter Integrated)

12V x 2

With (2 pcs.)

With (2 pcs.)

With

4-Spoke, Urethane with Chrome Logo

Manual Tilt and Telescopic Adjustable

Urethane Dash-Mounted

With

With (Driver and Passenger)

Driver + Passenger

With

W/ith

With

Slide, Recline and Vertical Adjust

Slide and Recline Adjust

Front (Adjustable), Rear (Adjustable)

Fabric with Vinyl Leather

W/ith

Moulded

Plating / Color

Fabric

Instrument Panel (3 pcs.), Door Trim (2 pcs.)

With

With Brake Assist

With

Dual (Driver + Passenger)

3 pt. ELR (2 pcs.)

With

Alarm with Immobilizer

With (Front: 2, Rear: 4)

2.8 Diesel M/T



Black

2.8 Diesel A/T

With Digital Trip Meter

GL Grandia

With (2)

Day and Night

3 (Bench Type with Individual Recline)

2 + 1 (Bench Type with Individual Recline)

2+2 Bench Type 50:50 Space Up

With (17 pcs.)

Dual, Manual Controls with Rear Vent

3 pt. ELR (10 pcs.)

2.8 Diesel M/T

GL Grandia Tourer GL Grandia **GL** Grandia Tourer SPECIFICATIONS SPECIFICATIONS 2.8 Diesel A/T 2.8 Diesel A/T 2.8 Diesel M/T 2.8 Diesel M/T 2.8 Diesel A/T ENGINE SPECIFICATIONS INTERIOR 1GD-FTV Model Instrument Panel Speedometer 4 Cylinders, In-line Type Engine Technology Tachometer Type 16-Valve DOHC Multi-Information Display With (4.2in TFT) 2,755 Displacement Clock Maximum Output Ps / Rom 163/3.600 176/3.400 Accessory Connector Front 420 / 1,400 - 2,200 450 / 1,600 - 2,400 420 / 1,400 ~ 2,600 Maximum Torque Nm / Rpm Rr. No.1 Bore & Stroke 92.0 x 103.6 mm. Rr. No. 2 Compression Ratio 15.6:1 With (2 pcs.) Rr. No.3 Fuel System Common-rail Type Glove Box Emission Standard Euro 4 Steering Wheel DIMENSIONS AND WEIGHT Steering Column 5,915 x 1,950 x 2,280 Overall Length x Width x Height | mm. 5,265 x 1,950 x 1,990 Shift Lever Knob Wheelbase 3,860 3,210 mm Front Center Console Box Front / Rear 1.675 x 1.670 Tread Front Personal Lamp Ground Clearance 185 175 mm. Rear Personal Lamp With (8) Minimum Tire Turning Radius 6.4 5.5 m Room Lamp With (3) Fuel Tank Capacity 70 Sunvisor Pax 14 12 Seating Capacity Electrochromatic with Back Monitor **Rear View Mirror TRANSMISSION & CHASSIS** Assist Grip Front 6-Speed Automatic 6-Speed Manual 6-Speed Automatic 6-Speed Manual Transmission Rear Suspension Front / Rear McPherson Strut / Rigid Axle, Leaf Spring Seat Brakes Front Ventilated Discs Seat Driver Rear Ventilated Discs Drum Front Passenger Steering System Variable Power Steering Headrest Tires 235 / 65R16C Rr. No.1 2 (Bench Type with Individual Recline) Wheels 7J x 16" Alloy Wheel Rr. No. 2 2 + 1 (Bench Type with Individual Recline) EXTERIOR Rr. No.3 2 + 1 (Bench Type with Individual Recline) Front / Rear Body Color Bumper Rr. No.4 2 + 2 Bench Type 50:50 Space Up Chrome with Hood Moulding Front Grille Material Front Headlamp Bi-beam Multi-Reflector Halogen with Integrated Turn Lamp Rear Seat Backpockets Front Clearance Lamps LED Separated Door Trim Front / Rear Front Foglamps With Door Inside Handle Front / Rear Daytime Running Lights LED Carpet **Outside Rearview Mirror Body Color** Cup / Bottle Holder Front **Outside Door Handle Body Color** Rear With (19 pcs.) Rear License Ornament Chrome Front Overhead Tray With Front Intermittent Time Adjustment with Mist Wiper Audio System Display Audio with CD/DVD/MP3/FLAC with AUX, USB, Bluetooth, T-Link (for Apple & Android) and K2 Technology Intermittent with Mist Rear Speakers Rear Window Defogger With Timer Airconditioner Type Dual, Manual Controls with Rear Individual Vents Antenna Short Pole SAFETY FUNCTION Window With (Driver/Front Passenger Auto Up-Down) ABS (Anti-Lock Brake System) Vehicle Stability Control Power Door Lock With Hill Start Assist Outside Rearview Mirror Adjust + Retract Audio, Telephone, Cruise Control, MID Audio, Telephone, Cruise Control SRS Airbag Steering Wheel Switch Fr. Seat Seat Belt Wireless Door Lock With 3 pt. ELR (12 pcs. Illuminated Entry Rr. Seat Ignition Key + Lamp High Mount Stop Lamp Light Control System With TVSS (Toyota Vehicle Security System) Door Ajar Warning With Back Monitor With (Inside Rearview Mirror Integrated) Key Remind Warning With (Buzzer + Unlock Mechanism) Clearance and Back Sonar Light Remind Warning With

Luxury Pearl Toning

















1GD-FTV Engine with 6 Speed AT/MT Transmission Semi-Bonnet Body Type

Cruise Control

Vehicle Stability Control

Seats (GL Tourer)

Cushioned and Contoured

Individual Charging Ports

6.8" Touchscreen Audio

TMPC reserves the right to change vehicle specifications without prior notice


ITEM # 102-1902-6

TOYOTA CUSTOMER ASSISTANCE CENTER VISIT US ONLINE:

HOTLINE (CAC): (02) 819-2912 OFFICIAL WEBSITE: www.toyota.com.ph

FACEBOOK ToyotaMotorPhilippines O INSTAGRAM @ToyotaMotorPhilippines





Redefining what it means to travel in comfort and style.

97. A

-

10

HIACE

THE ALL-NEW RESHAPING POSSIBILITIES

Commuter Deluxe



COMMUTER DELUXE



SPECI	Commuter Deluxe		
INGINE SPECIFICATIONS	56		
Vodel		1GD-FTV	
Engine Technology		4 Cylinders, In-line Type	
уре		16-Valve DOHC	
Displacement	CC	2,755	
Maximum Output	Ps / Rpm	176 / 3,400	
Maximum Torque	Nm / Rpm	420 / 1,400 ~ 2,600	
Bore & Stroke	mm.	92.0 x 103.6	
Compression Ratio		15.6.1	
Fuel System		Common-rail Type	
Emission Standard		Euro 4	
DIMENSIONS AND WEIGHT			
Overall Length x Width x Height	mm.	5,265 x 1,950 x 1,990	
Wheelbase	mm.	3,210	
Tread	Front / Rear	1,675 x 1,670	
Ground Clearance	mm.	175	
Minimum Tire Turning Radius	m	5.5	
Fuel Tank Capacity	L	70	
Seating Capacity	Pax	15	
TRANSMISSION & CHASSIS			
Transmission		6-Speed Manual	
Suspension	Front / Rear	McPherson Strut / Rigid Axle, Leaf Spring	
Brakes	Front	Ventilated Discs	
	Rear	Drum	
Steering System		Variable Power Steering	
Tires		215 / 70R16C	
Wheels		7J x 16" Steel with Full Cap	
EXTERIOR			
Bumper	Front / Rear	Black / Black	
Front Grille		Silver Paint	
Front Headlamp		Bi-beam Multi-Reflector Halogen	
		with Integrated Turn Lamp	
Front Clearance Lamp		Headlamp Integrated	
Outside Rearview Mirror		Body Color	
Outside Door Handle		Black	
Rear License Ornament		Black	
Wiper	Front / Rear	Intermittent with Mist	
Rear Window Defogger		With Timer	
Antenna		Short Pole	
FUNCTION			
Power	Window	With (Driver/Front Passenger Auto Up-Down)	
	Door Lock	With	
	Outside Rearview Mirror	Adjust + Retract	
		Ignition Key + Lamp	
Illuminated Entry		Sensor Only	
Light Control System		With	
Door Ajar Warning			
Key Remind Warning		With (Buzzer)	
Light Remind Warning		With	

Instrument Panel	Speedometer	Analog	
	Tachometer	With	
	Multi-Information Display	With Digital Trip Meter	
	Clock	With (Meter Integrated)	
Accessory Connector	Front	12V x 2	
Glove Box		With	
Steering Wheel		4-Spoke, Urethane with Chrome Logo	
Steering Column		Manual Tilt and Telescopic Adjustable	
Shift Lever Knob		Urethane Dash-Mounted	
Front Personal Lamp		With (Driver and Passenger)	
Room Lamp		With (2)	
Sunvisor		Driver + Passenger	
Rear View Mirror		Day and Night	
Assist Grip	Front	With	
	Seat	With	
Seat	Driver	Slide, Recline, and Vertical Adjust	
	Front Passenger	With Recline Adjust	
	Front Center Passenger	With Recline Adjust	
	Headrest	Driver + Front Passenger (Adjustable)	
	Rr. No.1	Bench Type / 3 + 1	
	Rr. No. 2	Bench Type / 2 + 2	
	Rr. No.3	2+2 (50:50 Space-Up)	
	Material	Fabric	
Seat Under Compartment		With	
Door Trim Front / Rear		Moulded / Fabric Flat	
Door Inside Handle Front / Rear		Black	
Carpet		Vinyi	
Cup / Bottle Holder Front		Instrument Panel (2 pcs.), Center Seat Back (2 pcs.) Door Trim (2 pcs	
Audio System		2-DIN CD/Tuner/MP3/AUX/USB/BT	
Speakers		4	
Airconditioner Type		Dual, Front Manual Control	
SAFETY			
ABS (Anti-Lock Brake System)		With	
SRS Airbag		Driver + Front Passengers	
Seat Belt	Fr. Seat	3 pt. ELR (2 pcs.) + 2 pt. NR (1 pc.)	
	Rr. Seat	2 pt. NR (12 pcs.)	
High Mount Stop Lamp		With	
TVSS (Toyota Vehicle Security System)		Alarm with Immobilizer	

















1GD-FTV Engine with 6 Speed MT Transmission

Semi-Bonnet Body Type

Wider Quarter Panel for Enhanced Driver Visibility Large Tail Lights

Additional Airbag for Center Passenger

Illuminated Entry System

Increased Leg Room

Seat Under Compartment

ITEM # 102-1902-6 TMPC reserves the right to change vehicle specifications without prior notice. TOYOTA CUSTOMER ASSISTANCE CENTER VISIT US ONLINE: HOTLINE (CAC): (02) 819-2912 OFFICIAL WEBSITE: www.toyota.com.ph FACEBOOK ToyotaMotorPhilippines INSTAGRAM @ToyotaMotorPhilippines



HIACE

SPECIFICATIONS		Commuter
ENGINE		
Model	Concerns the state of the state	1KD-FTV
Cylinders		4-Cylinder, L Type
Valve Mechanism		16-Valve DOHC
Displacement	00	2,982
Maximum Output	Ps / Rpm	136 / 3,400
Maximum Torque	Nm / Rpm	300 / 1,200 ~ 2,400
Bore & Stroke	mm.	92.0 x 103.0
Fuel System		Common-Rail Type
Emission Standard		Euro 4
DIMENSIONS AND WEIGHT	REALT	
Overall Length x Width x Height	mm.	4,695 x 1,695 x 1,980
Wheelbase	mm.	2,570
Tread	Front / Rear	1,470 x 1,465
Minimum Tire Turning Radius	m	5.0
Fuel Tank Capacity	L	70
Seating Capacity	Pax	15
TRANSMISSION & CHASSIS		
Transmission		5-Speed Manual (Dash-Mounted)
Suspension	Front / Rear	Double Wishbone with Stabilizer Bar / Rigid Axle, Leaf Spring
Brakes	Front / Rear	Ventilated Discs / Drum
Steering System		Rack and Pinion with Power Assist
Tires		195R15C
Wheels		6JJ x 15" Steel with Full Cap
EXTERIOR		
Bumper Front / Rear		Black
Front Grille		Silver
Front Headlamp		Multi-Reflector, Halogen with Integrated Clearance and Turn Lamp
Outside View Mirror	A STATE AND A STAT	Black
Outside Door Handle		Black
Rear License Ornament		Black
Wiper		Intermittent
Antenna	And the second	Pillar-Mounted
Sliding Door		Single

INTERIOR		
	Speedometer	Analog with Digital Trip Meter
Instrument Panel	Multi-Information Display	With
	Clock	With (Meter Integrated)
Glove Box		With
Ashtray		With
Cigarette Lighter		With
Steering Wheel / Steering Column		4-Spoke, Urethane with Chrome Logo / Tilt-Adjustable
Shift Lever Knob		Urethane Dash-Mounted
Front Personal Lamp / Room Lamp		Without / Front + Rear + Back Door with Switch
Sunvisor		Driver + Passenger
Rear View Mirror		Day and Night
Assist Grip	Front	With (3 pcs.)
Door Ajar Warning	and the second se	With
Key Left / Lights Off Reminder		With (Buzzer)
	Front	Driver (Slide/Recline), Passenger (Recline) and Center (Fixed)
	Headrest	Front (D+P Fixed) + Center
Seat	Rr. No.1 / Rr. No. 2	Bench Type / 2 + Jumpseat
	Rr. No.3	2 + Separate
	Rr. No.4	2 + Separate
	Material	Vinyl
	Seat Assist Grip	With (8 pcs.)
Door Trim	Front / Rear	Moulded with Bottle Holder / Flat
Back Door Inside Handle		With
Carpet		Vinyl
Cup Holder		Instrument Panel (2 pcs.)
Audio System		2-DIN CD/Tuner/MP3/AUX/USB with Remote Control, 2 Speakers
Airconditioner Type		Dual, Manual Controls
SAFETY		
Side Door Impact Beams		With
SRS Airbag	and the second	Dual (Driver + Passenger)
	E C.4	3 pt. ELR (2 pcs.) + 2 pt. NR (1pc.) +
Seat Belt	Fr. Seat	D+P Pretensioner

Toyota Motor Philippines Corporation reserves the right to alter any detail of specifications and equipment without prior notice.



www.toyota.com.ph

TOYOTA MOTOR PHILIPPINES CORPORATION

